

Community Coalitions Kick-Off Meeting

July 29, 2021

10 a.m. CT/11 a.m. ET

Qsource ESRD Networks 10 and 12



Agenda

- ☐ Welcome and Introduction of Qsource ESRD Team
- ☐ Overview of Qsource ESRD Programs/Demographics
- □ 2021 Quality Improvement Activities
- Overview of Community Coalitions
- ☐ What to Expect as a Coalition Member
- ☐ Homework
- ☐ Next Steps



Qsource ESRD Network Team











ESRD Network Program Overview

The End Stage Renal Disease Network Organization Program (ESRD Network Program) is a national quality improvement program funded by the Centers for Medicare & Medicaid Services (CMS). CMS is a federal agency, part of the U.S. Department of Health and Human Services.

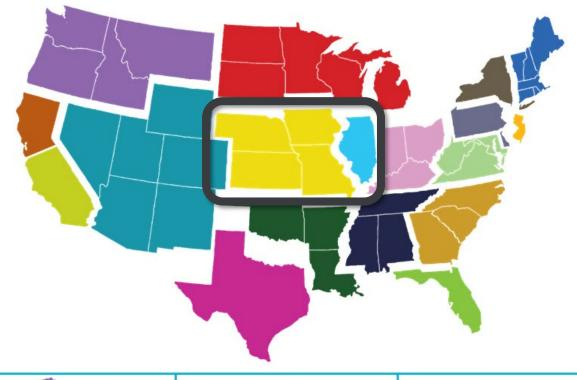
Following passage of the 1972 Amendments to the Social Security Act, in response to the need for effective coordination of ESRD care, hospitals and other healthcare facilities were organized into networks to enhance the delivery of services to people with ESRD.

In 1978, Public Law 95-292 modified the Social Security Act to allow for the coordination of dialysis and transplant services by linking dialysis facilities, transplant centers, hospitals, patients, physicians, nurses, social workers, and dietitians into Network Coordinating Councils, one for each of 32 administrative areas.

In 1988, CMS consolidated the 32 jurisdictions into 18 geographic areas and awarded contracts to 18 ESRD Network Organizations, now commonly known as ESRD Networks. The ESRD Networks, under the terms of their contracts with CMS, are responsible for supporting use of the most appropriate treatment modalities to maximize quality of care and quality of life; encouraging treatment providers to support patients' vocational rehabilitation and employment; collecting, validating, and analyzing patient registry data; identifying providers that do not contribute to the achievement of Network goals; and conducting onsite reviews of ESRD providers as necessary.



Qsource ESRD Networks Service Area







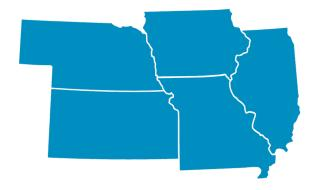
ESRD Network Regions Overview

687 total dialysis facilities

38,450 dialysis patients

21 transplant centers

21,909 kidney transplant patients



	Illinois (NW10)	Iowa	Kansas	Missouri	Nebraska	(NW12)
Medicare-Certified Dialysis Facilities	350	68	65	164	40	337
Prevalent Dialysis Patients	21,134	2,888	3,270	9,183	1,975	17,316
Medicare-Certified Transplant Facilities	9	2	1	8	1	12
Prevalent Transplant Patients	9,908	2,332	1,863	5,955	1,851	12,001



Quality Improvement Activities

Improvements Over a Five-Year Period (2021 to 2026)

National Long-Term Goals





- depression screenings 75%
- treatment 50%



- catheter infections 40%
- peritonitis 20%
- blood transfusions 20%





- COVID-19 hospitalizations
- hospital admissions, 30-day unplanned readmissions, and outpatient ED visits 20%



- flu for patients and staff **90**%
- PPSV 23 **90**%
 - PPSV boosters 70%
- PCV 13 **70%**







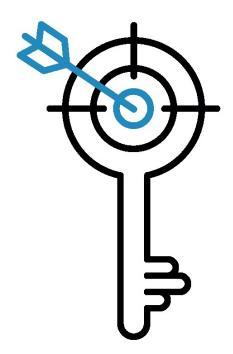
- incident
 home dialysis
 60%
- moving to home dialysis 30%
- rural using telemedicine 20%



- transplant waiting list 20%
- kidney transplants 30%



2021 Quality
Improvement
Activities and Facility
Participation





Community Coalitions to Drive Improvement

CMS defines coalitions as bodies of stakeholders within a community dedicated to defining a healthcare issue within the designated community, producing a root cause analysis to identify areas for improvement, committing to work as a group to achieve quantitative aims, and implementing specific actions tied to the identified root causes that are designed to improve healthcare outcomes within the community.





Coalition Overview

Coalition	Areas of Focus		
Behavioral Health	Depression screenings and treatment		
Nursing Home Care (dialysis patients residing in/receiving care at a nursing home)	Catheter infections, peritonitis, blood transfusions		
Patient Safety	COVID-19 hospitalizations, hospital readmissions, 30-day unplanned readmissions and outpatient ED visits		
Transitions of Care	Flu vaccinations for patients and staff, PPSV, PPSV boosters and PCV 13 vaccinations		
Home Dialysis	Increase home dialysis at onset, moving to home dialysis for prevalent patients and rural use of telemedicine		
Transplant	Transplant waitlist and kidney transplants		
Patient Engagement/Experience of Care	Integrate patients and family in QAPI, assist patients to develop a life plan, increase facilities with developing/supporting a peer-mentoring program		

What to Expect as a Coalition Member

What you can expect from the Network:


- Launching and coordinating the community coalition
- Providing monthly/quarterly communication covering coalition materials

How you can help:

- Be Engaged! Attend coalition meetings and be prepared to provide your thoughts, ideas and constructive criticism. These are meant to be interactive, and we encourage discussion.
- Give at most one hour of your time per month reviewing coalition email, reviewing resources, and spreading effective practices.



Homework





Plan Do Study Act (PDSA)

PDSA

• Useful tool for documenting a test of change

Incorporate SMART Goals into your Plan

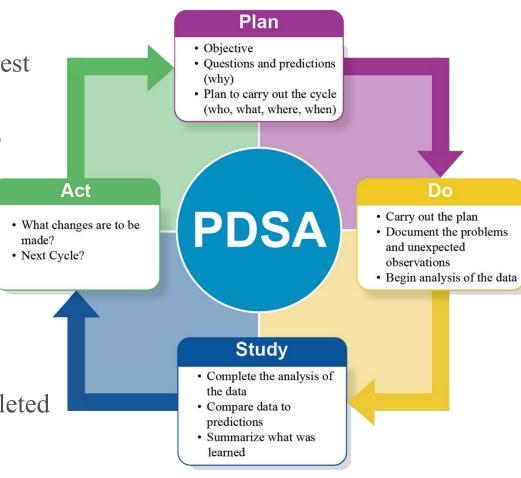
• Identify when your plan is *not* working

Standardize improvements

 Develop new approaches when things don't work

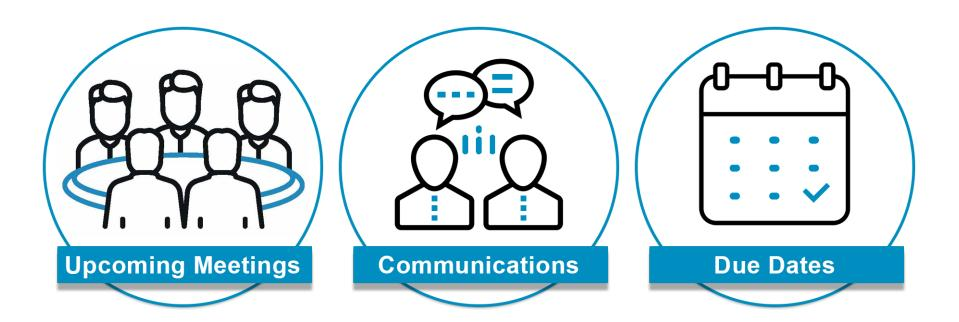
■ Each PDSA section will be completed in monthly feedback submissions

☐ Qsource PDSA Video





Next Steps





Help Build Our Coalitions



Community Coalition
Registration



Questions





Contact Us



Mandy Vires
QI Manager
Network 10



Jazzmin Kennedy
QI Coordinator
Network 10



Roma Heater
QI Manager
Network 12



Shane Perry
QI Analytic Manager
Network 12



Debbie UlmESRD Program Mgr.
Network 12

Email: qsource-qidept@qsource.org

Website: esrdnetwork10.org and esrdnetwork12.org

