Pneumococcal Pneumonia Dashboard

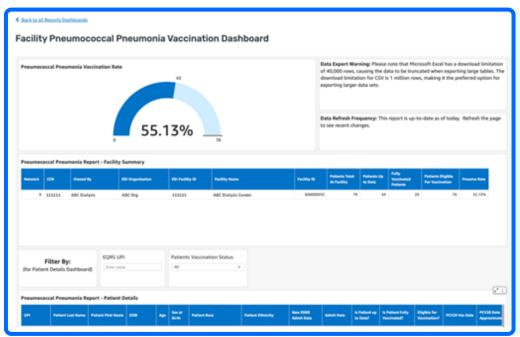
- 1. After logging into EQRS, click **Reports Dashboards** from the Reports drop-down tab in the navigation menu.
- 2. Select the Facility Pneumococcal Pneumonia Vaccination Dashboard.



Scroll down to view reports.

Facility Summary Report

Displays facility and vaccination information by the total number of patients

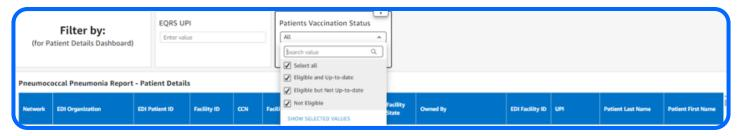


Data Refresh Frequency:

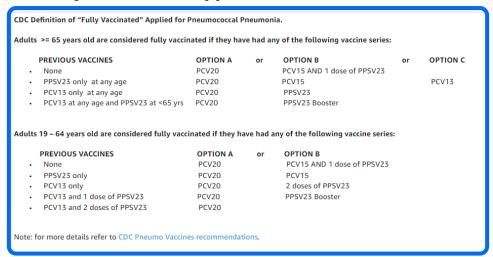
This report is up-to date as of the day you view it. Refresh the page to see recent changes.

View Patient Details Report data.

- Displays individual vaccination statuses and dates by patient.
- Filter by EQRS Unique Patient Identifier or Patient's Vaccination Status, if desired.



CDC Definition of "Fully Vaccinated" Applied for Pneumococcal Pneumonia



Patients Up to Date vs. Fully Vaccinated Patients-Definition

Up to Date

 Patient has had at least one vaccine administered AND they are not yet due for the next vaccine in the series.

For example: If a patient had PCV13 but no other vaccines, the patient would be considered up-to-date for one year after that dose, but if more than 1 year has passed without receiving another vaccine, they are no longer considered up-to-date until the next dose is administered.

Fully Vaccinated

- A patient who received all vaccines in a series OR received the PCV20 vaccine.
- Fully vaccinated patients will remain up to date from that point forward.

The pneumococcal vaccination rate on this dashboard measures the percentage of eligible patients that are considered up to date as of today's date based on the vaccination data in EQRS.

View Inclusion/Exclusion criteria.





Exported Dashboard Reports

Download reports via the Export to CSV or Export to Excel buttons. CSV is the preferred option for large files.

