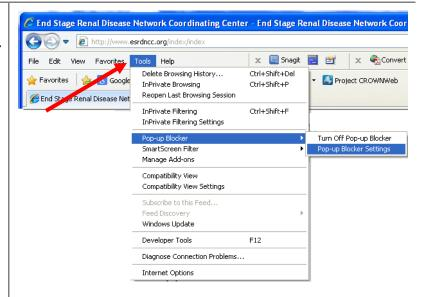
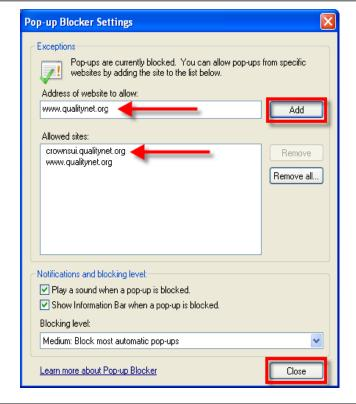
## **Troubleshoot Opening CMS-2744 Reports**

If you are having trouble with opening any of the CMS-2744 Reports, add <a href="https://www.qualitynet.org">www.qualitynet.org</a> to the list of allowed websites in your Internet Explorer popup blocker settings using the following instructions:

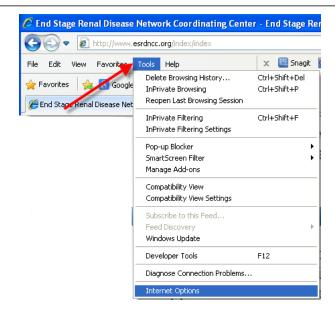
 From your Internet browser, click on Tools > Pop Up Blocker > Pop Up Blocker Settings. The Pop-up Blocker Settings dialog window displays.



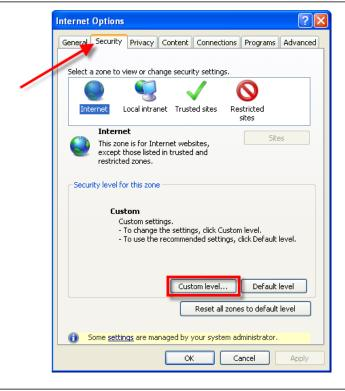
- 2. In the Address of website to allow text box, type www.qualitynet.org.
- 3. Click the **Add** button.
- Repeat Steps 2 and 3 to add crownsui.qualitynet.org to the Allowed sites section.
- Click Close.



Enable Prompting of
 Downloads in Internet
 Explorer by going to:
 Tools > Internet
 Options. The Internet
 Options dialog window displays.



7. Click the **Security Tab**, then click the **Custom Level...** button. The **Security Settings** dialog window displays.



- 8. Scroll down to

  Downloads. Under

  Automatic prompting

  for file downloads click

  the Enable radio

  button.
- 9. Click OK.



10. A **Warning!** dialog window displays confirming you want to change the settings. Click **Yes**.



 Click **OK** to close the Internet **Options** dialog window.

